

SADBHAV INFRASTRUCTURE PROJECT LIMITED

	STATEMENT OF AUD FOR THE QUARTER		E FINANCIAL RESUI D MARCH 31, 2020			
				(inr	in Million except a	
l			Quarter ended	······································	4	ended
Sr.	Particulars	March 31, 2020	Dec 31, 2019	March 31, 2019	March 31, 2020	March 31, 2019
No.	Particulars	(Audited)	(Unaudited)	(Audited)	(Audited)	(Audited)
		(Refer Note 7)		(Refer Note 7)	1	
1	Revenue from operations	174.60	545.01	722.42	1,817.67	2,950.27
2	Other income (Note 4)	159.95	180.45	215.64	766.53	729.89
3	Total income (1 +2)	334.55	725.46	938.06	2,584.20	3,680.16
4		334.33	/23.40	1 1	2,364.20	3,080.10
4	Expenses				0.27	22.39
	a. Consumption of project materials		-	2.54	1	Į.
	b. Sub-contractor charges	103.26	321.29	196.96	791.02	641.17
	c. Employee benefits expenses	7.31	8.91	7.92	33.43	34.17
	d. Finance costs (Note 6)	460.76	600.40	446.17	2,132.91	1,748.51
	e. Depreciation and amortisation expenses	0.14	0.14	0.28	0.59	0.96
	f Other expenses	197.79	9.20	77.03	239.52	144.46
	g. Balances written off (Note 5)	1,196.42	-	1 -	1.196.42	
	Total expenditure	1,965.68	939.94	730.90	4,394.16	2,591.66
5	Profit / (Loss) before exceptional item and tax (3-4)	(1,631.13)	(214.48)		(1,809.96)	1,088.50
				1		
	Exceptional Items (Note 4)	6,271.77	(14.33)	•	6,198.05	(152.95)
	Profit / (Loss) before tax (5-6)	4,640.64	(228.81)	207.16	4,388.09	935.55
8	Tax expense]				
	Current tax (Note 11)	139.63	(14.27):	154.22	139.63	330.64
	Deferred tax expense / (credit)	560.63	0.11	(22.18)	542.03	2.58
	Adjustment of tax relating to earlier period	(3.34)		` _ ′	(59.75)	36.89
9	Net Profit / (Loss) for the period / year (7-8)	3,943.72	(214.65)	75.12	3,766.18	565.44
-	Other Comprehensive Income	3,543,72	(214.03)	73.12	3,700.18	303.44
10	Items that will not be reclassfied to Profit or Loss in subsequent periods					
	Remeasurements gain of the defined benefit plans Income tax effect on a bove	0.36	-	0.37	0.36	0.37
	Total Comprehensive income for the period / year (net of tax) (9+10)	3,944.08	(214.65)	75,49	3,766.54	565,81
	Paid up equity share capital (face value of INR 10/-each)	3,522.25	3,522.25	3,522.25	3,522.25	3,522.25
,	Other equity excluding revaluation reserve				14,490.85	10,851.50
ı	Basic and diluted earnings / (loss) per share (EPS) (face value of INR 10/ each) (not annualised for the quarters)	11.20	(0.61)	0.21	10.69	1.61
	See accompanying notes to the standalone finanacial results				1	Į
15	Debenture Redemption Reserve	•			221.89	676.24
	Debt Equity Ratio(DER)				0.52	1.23
1	Debt Service Coverage Ratio (DSCR)				0.92	0.65
				1	,	
	Interest Service Coverage Ratio				3.06	1.54
	Asset Coverage Ratio	**			6.93	3.40
20	Details of Secured Non-Convertible Debenture as follows:					
- 1		Ĺ	Previous		Next due	
Sr.	Particulars		(1st Octobe		(1st April, 2020 to	
No.		<u>ļ</u>	31st Marc		30th Sep	
!			Principal	Interest	Principal	Interest
1	INE764L07058		18-11-2019	18-11-2019	<u> </u>	
2	INE764L07074		\$ 27-02-2020	30-01-2020 \$ 27-02-2020	-	
- 1		1		27-02-2020		
3	INE764L07082		#13-03-2020		13-04-2020	13-04-2020
3	INE/64LU/U82	1	# 20-03-2020	# 13-03-2020	13-04-2020	13-04-2020
!		1		# 20-03-2020		
	INE764L07108		* 27-02-2020	* 27-02-2020	-	
5	INE764L07116		*	- 1	- 1	20-09-2020
6	INE764L07124		-	- 1	.	20-09-2020
7	INE764L07132		^ 13-03-2020 ^ 30-03-2020	^ 13-03-2020 ^ 30-03-2020		-
8 1	INE764L07140	1	& 30-03-2020	& 30 03-2020	28-04-2020	28-04-2020
	INE764L07157	1	30-03-2020	Q 30 03-2020	20-04-2020	20-04-2020
		1				
Ì	INE764L07165 INE764L07173	1	@ 27-02-2020	@ 27-02-2020		
	•	<u> </u>	@ 31-03-2020 ## 13-03-2020	@ 31-03-2020 ## 13-03-2020	*	
12	INE764L07181	1	## 20-03-2020	## 20-03-2020		-

^{*} ISIN: INE764L07108 have been fully repaid on 27/02/2020.



^{\$} ISIN: INE764L07074 have been fully repaid on 27/02/2020 along with interest upto redemption date.
ISIN: INE764L07082 has been partially repaid on 13/03/2020 and 20/03/2020 along with interest upto redemption date
^ ISIN: INE764L07132 has been partially repaid on 13/03/2020 and balance fully redeemed on 30/03/2020.

[&]amp; ISIN: INE764L07140 has been partially repaid on 30/03/2020.

@ ISIN: INE764L07173 has been partially repaid on 27/02/2020 and 31/03/2020.

^{##} ISIN: INE764L07181 has been partially repaid on 13/03/2020 and 20/03/2020.



STATEMENT OF STANDALONE ASSETS AND LIABILITES

Particulars	As at March 31,	As at March 31,
	2020	2019
	(Audited)	(Audited)
ASSETS		
Non-current Assets		
(a) Property, plant and equipments	1.09	1.60
(b) Investment property	2.88	2.88
(c) Financial assets		
(i) Investments (note 5)	25,945.13	26,214.7
(ii) Other financial assets	28.43	123.7
(iii) Loans	4.45	4.0
(d) Other non current assets	5.23	18.7
Total Non-current Assets (A)	25,,987.21	26,365.8
Current Assets		
(a) Financial assets		
(i) Trade receivables	1,364.16	1,467.6
(ii) Cash and cash equivalents	217.76	4.4
(iii) Bank Balances other than (ii) above	93.02	
(iv) Loans	894.85	5,293.8
(v) Other financial assets	679.86	930.3
(b) Other current assets	40.63	114.2
Total Current Assets (B)	3,290.28	7,810.
Assets classified as held for sale (note 4a) Total (C)	1,036.80	
Total Assets (A+B+C)	30,314.29	34,176.
EQUITY AND LIABILITIES		
Equity		
(a) Equity share capital	3,522.25	3,522.2
(b) Other Equity	14,490.85	10,851.
Total Equity (A)	18,013.10	14,373.
LIABILITIES		
Non-current Liabilities		
(a) Financial Liabilities		
(i) Borrowings	4,098.49	7,689.6
(ii) Other financial liabilities	917.60	1,084.5
(b) Provisions	3.14	2.5
(c) Deferred tax liabilities (net)	654.51	112.4
Total Non-current Liabilities (B)	5,673.74	8,889.1
Current Liabilities		
a) Financial Liabilities	1	
(i) Borrowings	3,846.54	7,042.98
(ii) Trade payables	1	
Total outstanding dues to micro and small enterprises	-	
Total outstanding dues of creditors other than micro and small enterprises	753.59	751.5
(iii) Other financial liabilities	1,546.19	2,585.24
b) Other current liabilities	414.88	388.7
c) Provisions	0.67	1.09
d) Current tax liabilities (net)	65.58	144.0
Total Current Liabilities (C)	6,627.45	10,913.5
Total Liabilities (D=B+C)	12,301.19	19,802.7
Total Equity and Liabilities (E=A+D)	30,314.29	34,176.4
ccompanying notes to the standalone financial results		





Notes

- 1 Sadbhav Infrastructure Project Limited ('the Company') is engaged in development, construction as well as operation and maintenance of infrastructure projects. The Company undertakes infrastructure development projects directly or indirectly through Special Purpose Vehicles (SPVs), in terms of the concession agreements.
- 2 The aforesaid audited standalone financial results for the quarter and the year ended March 31, 2020 have been reviewed and recommended by the audit committee and approved by the Board of Directors at their meeting held on July 06, 2020. The results are prepared in accordance with the Indian Accounting Standards (IND AS) as prescribed under section 133 of the Companies Act, 2013. The statutory auditors have carried out audit of the same.
- 3 The Company has single reportable segment (operating segment) i.e Build Operate and Transfer (BOT) / Annuity Projects and its related activities in accordance with Indian Accounting Standard 108 "Segment Reporting".
- 4 a. Pursuant to the definitive share purchase agreement ('the agreement') dated July 1, 2019 with IndInfravit Trust, the entire equity shareholding in seven of its subsidiary companies i.e. Bijapur Hungund Tollway Private Limited, Aurangabad Jalna Tollway Limited, Hyderabad Yadgiri Tollway Private Limited, Dhule Palesner Tollway Limited, Nagpur Seoni Expressway Limited, Shreenathji Udaipur Tollway Private Limited, Bhilwara Rajsamand Tollway Private Limited and Mysore Bellary Highway Private Limited (MBHPL), a subsidiary of Parent companii.e. Sadbhav Engineering Limited (SEL) have been transferred to Indinfravit Trust with effect from 14th February, 2020. This has resulted into profit of INR 6,275.77 million which have been disclosed as exceptional item. Further, the net gain on assets carved out during the purchase of these subsidiaries amounting to INR 103.70 million has been included under 'other income'.

Further, the condition precedents mentioned in the agreement such as regulatory approvals, lender's consent, other customary approvals with respect to one entity i.e. Ahmedabad Ring Road Infrastructure Limited (ARRIL), is in process as at reporting date and accordingly, investments in this subsidiary company has been classified as assets held for sale in accordance with Ind AS 105 – "Non-Current Assets Held for Sale and Discontinuing Operations".

- b. The concession agreements with National Highway Authority of India (NHAI) are terminated in case of Sadbhav Tumkur Highway Private Limited (STHPL), Sadbhav Vizag Port Road Private Limited (SVPRPL) and Sadbhav Bhimasar Bhuj Highway Private Limited (SBBHPL) during the year, due to non availability of required 80% right of way (ROW) by NHAI within the stipulated time period as a consequence of which, these subsidiaries were inoperative. The provision made for carrying value of Investment in these subsidiaries amounting to INR 77.72 million is disclosed under exceptional item.
- c. The exceptional item for the year ended 31 March 2019 amounting to INR 152.95 million was towards the settlement of claim between the Company and minority shareholders of Bijapur Hungud Tollway Private Limited ('BHTPL') pursuant to settlement agreement dated October 20,2018.
- 5 The Company has investments of INR 325.42 million and subordinate debts of INR 7,582.15 million in its 2 subsidiaries engaged in construction, operation and maintenance of infrastructure projects under concession agreement with National Highways Authorities of India. The net worth of these subsidiary companies has fully eroded. Considering the gestation period required for break even for such infrastructure investments, expected higher cash flows based on future business projections, claims of INR 11,905.30 million lodged in terms of conditions of concession agreements which is backed by legal opinion on tenability of the claim, debt refinancing, internal plan of revival to meet its dues and obligations and the strategic nature of these investments, the management believes that the networth of these entities would become positive in due course. Considering the same, no provision/adjustment to the carrying value of Investments and subordinate debts and loans and advances as at March 31, 2020 is considered necessary at this stage.
 - Considering the above pending claims and revival plans, the company has decided to grant waiver from payment of interest accrued till December 31, 2019 amounting to INR 1,179.85 million and converted outstanding unsecured loan to sub-odinate debts in these 2 subsidary companies to support the operational ability of these subsidaries. Pursuant to the waiver, the outstanding interest receivable has been written off in statement of profit and loss account and has been included under 'balances written off'.
- 6 Finance cost includes interest of INR 182.56 million, INR 259.14 million and INR 158.86 million for the quarter ended March 31, 2020, December 31, 2019 and March 31, 2019 respectively, INR 919.95 million and INR 602.65 million for the year ended March 31, 2020 and March 31, 2019 respectively, paid to Sadbhav Engineering Limited (Parent company or SEL) on Short term loans given by SEL.
- 7 The figures for the quarter ended March 31, 2020 and March 31, 2019 are balancing figures between the audited figures in respect of the full financial year upto March 31, 2020 and March 31, 2019 and the unaudited published year to date figures up to third quarter ended December 31, 2019 and December 31, 2018 respectively, being the date of the end of the third quarter of the financial year which were subjected to limited review.





- 8 The company has a credit rating of A- (single A Minus) from CARE Ratings Limited and its non convertible debentures are rated A- (single A Minus) (CE) by CARE Ratings Limited as per the latest rating dated March 25, 2020.
- 9 The listed non-convertible debentures of the Company aggregating INR 3,962.00 million outstanding as on March 31, 2020 are secured by way of corporate guarantee of Sadbhav Engineering Limited (SEL), the holding Company, first ranking charge created on shares of certain subsidiaries held by the company and of SEL. The asset cover thereof exceeds hundred percent of the principal amount of the said.
- 10 The Company has adopted Ind AS 116 'Leases' which is effective for annual periods beginning on or after April 1, 2019 using modified retrospective approach. Ind AS 116 sets out the principles for the recognition, measurement, presentation and disclosure of leases and requires lessees to account for all leases under a single on balance sheet model similar to the accounting for finance leases under Ind AS 17. The adoption of the standard, however did not have any material impact with regards to recognition of Right of Use (ROU), loss/profit for the period/year and (loss) / earnings per share for the respective period/year.
- 11 The Company has re-assessed tax benefit under the Taxation Laws (Amendment) Ordinance, 2019 (the ordinance) dated September 20, 2019 and opted option available under the ordinance. The consequatial tax impact on account of this has been given in the results for the quarter and year ended March 31, 2020.
- 12 The Board of Directors at their meeting dated October 19, 2019 have approved a scheme of merger and arrangement with Sadbhav Engineering Limited (SEL the holding company) under Section 230 to 232 of Companies Act 2013, subject to the regulatory approvals required whereby, the company will merge into the holding company. The Company is in the process of carrying out necessary procedures in this regards.
- 13 The COVID-19 pandemic is rapidly spreading across the world as well as in India and has caused shutdown across the country. The Company has resumed operations in a phased manner in line with the directives of the Government of India. The Company's management has made initial assessment of likely adverse impact on business, and believes that the impact may not be significant over the terms of its contracts. In developing the assumptions relating to the possible future uncertainties in the global economic conditions because of this pandemic, the company, as at date of approval of these financial statements has used corroborative information. As on current date, the company has concluded that the impact of Covid-19 is not material based on the evaluations. Due to the nature of the pandemic, the company will continue to monitor developments to identify significant uncertainties in future periods, if any. The management does not see any long term risks in the Company's ability to continue as a going concern and meeting its liabilities as and when they fall due.
- 14 Statement of audited Cash flow for the year ended March 31, 2020 and March 31, 2019 is given in Annexure 1.

15 Figures for the previous period/year have been regrouped / rearranged, wherever necessary, to make them comparable with those for the current period.

Synon's

* bg

Place : Ahmedabad Date : July 06, 2020 For and on behalf of the Board of Directors of Sadbhav Infrastructure Project Limited

Vasistka C. Patel Managing Director (DIN:00048324)



Annexure 1 - Statement of audited Cash Flow for the year ended on March 31, 2020		TODAY	FOR TOMORROW
Affile Land State Hell Col addition Cash Flow for the year ended on March 31, 2020	(INR in Million except	as stated otherwise)
Particulars		Year Ended March 31, 2020	Year Ended March 31, 2019
(A) Cash Flows From Operating Activities		Warch 31, 2020	Walti 31, 2015
Profit before tax		4,388.10	935.55
Adjustments to reconcile profit before tax to net cash flows:			
Depreciation and amortisation expenses		0.59	0.96
Interest and other borrowing cost		2,132.91	1,748.51
Profit on sale of units of mutual funds			(0.43)
Balances written off (note 5)		1,196.42	•
Liabilities no longer required written back		(120.78)	(123.44)
Exceptional items (note 4)		(6,198.05)	
Profit on carve out assets transferred		(103.70)	
Interest Income		(542.06)	(606.02)
Operating profit before working capital changes		753.43	1,955.13
Movement in Working Capital:			
Decrease / (Increase) in other financial assets		73.73	(20.11)
Decrease / (Increase) in other assets		87.14	(80.98)
Decrease / (Increase) in trade receivable		103.50	(261.89)
(Decrease) / Increase in other financial liabilities		(78.29)	8.51
Increase / (Decrease) in other liabilities and provisions		5.08	(143.99)
Increase in trade payables		122.84	27.95
Cash generated from operations		1,067.43	1,484.62
Direct taxes paid / (refunded) (including TDS) (net)		174.48	289.07
Net cash generated from operating activities	(A)	892.95	1,195.55
(B) Cash Flows From Investing Activities			
Purchase of property plant and equipment		(0.07)	(0.75)
Proceed from sale of Investment		2,809.62	(0.73)
Perpetual debt given		(1,355.04)	(1,314.63)
Perpetual debt received back		7,941.47	(1,51 1.05)
Investments in subsidiaries		(221.65)	(667.37)
Short term loan given		(1,410.64)	(2,960.19)
Short term loan received		1,896.31	2,410.66
Investments in bank deposits (having original maturity of more than three months)		(8.87)	(95.35)
Proceeds from bank deposits (having original maturity of more than three months)		` '	
Redemotion of mutual fund units		11.21	21.08
•			368.82
Purchase of mutual fund units		-	(368.40)
Interest received		110.74	511.14
Net cash flow generated from / (used in) investing activities	(B) i	9,773.08	(2,094.99)
(C) Cash Flows From Financing Activities			
Proceeds from non-current borrowings		960.81	3,600.00
Repayment of non-current borrowings		(5,875.95)	(2,404.32)
Proceeds from current borrowings		6,495.94	6,017.49
Repayment of current borrowings		(9,883.18)	(4,555.67)
Dividend paid on equity shares		(105.56)	(211.53)
Interest and other borrowing cost paid		(2,235.57)	(1,555.70)
Net cash generated from / (used in) financing activities	(C)	(10,643.51)	890.28
Net increase in cash and cash equivalents	(A + B + C)	22.52	(9.16)
Cash and cash equivalents at beginning of the year	<u> </u>	4.44	13.61
Cash and cash equivalents at end of the year		26.96	4.44
Components of Cash and Cash Equivalents			
Cash on Hand	Ì	0.01	0.01
Balance with Scheduled Banks			
in Current Accounts	1	217.72	4.40
in Current Accounts Earmarked for unpaid share application refund money		0.03	0.03
	Ī	217.76	4.44
Less: Bank overdraft	1	(190.80)	
Cash and cash equivalents at end of the year		26.96	4.44

Sadbhav Infrastructure Project Ltd.Regd Office: "Sadbhav House", Opp. Law Garden Police Chowki, Ellisbridge, Ahmedabad-380006.


T: +91 79 26463384 F: +91 79 26400210 E: investor@sadbhavinfra.co.in Web: www.sadbhavinfra.co.in CIN: L45202GJ2007PLC049808



SADBHAV INFRASTRUCTURE PROJECT LIMITED

STATEMENT OF AUDITED CONSOLIDATED FINANCIAL RESULTS	
FOR THE QUARTER AND YEAR ENDED MARCH 31, 2020	

ŀ	FOR THE QUARTER AND YEAR ENDED MARCH 31, 2020 (INR in Million except as stated otherwise)							
-		Ou	arter months en		Year			
Sr. No.	Particulars	March 31, 2020 (Audited) (Refer	Dec 31, 2019	March 31, 2019 (Audited)	March 31, 2020	March 31, 2019		
		Note 18)	(Unaudited)	(Refer Note 18)	(Audited)	(Audited)		
1	Revenue from operations (Note 2 and 3)	3,772.38	5,057.85	8,954.35	22,704.03	35,479 32		
2	Other income	631.99	797.41	1,967.08	3,123.60	1,820.44		
3	Total income (1+2)	4,404.37	5,855.26	10,921.43	25,827.63	37,299.76		
4	Expenses	1						
	a. Consumption of project materials	0.00	-	2.54	0.27	22.39		
	b. Sub-contract charges	1,590.72	1,858.10	6,883.62	10,566.57	21,438.44		
ľ	c. Operating expenses (Note 6)	357.45	671.90	611.81	2,184.99	2,398.64		
	d. Employee benefits expense	94.51	99.48	133.99	492.41	529.17		
	e. Finance costs (Note 7)	2,769.45	3,452.26	2,996.91	12,758.60	11,747.52		
[f. Depreciation and amortization expenses	573.99	815.77	759.95	2,927.25	2,963.10		
	g. Other expenses	457.11	134.71	227.05	897.51	606.72		
	Total Expenditure	5,843.22	7,032.22	11,615.87	29,827.60	39,705.98		
5	Profit / (Loss) before exceptional item and tax (3-4)	(1,438.86)	(1,176.96)	(694.44)	(3,999.97)	(2,406.22)		
6	Exceptional Items (note 4)	15,028.46	-	•	15,028.46	534.57		
7	Profit / (Loss) before tax (5-6)	13,589.60	(1,176.96)	(694.44)	11,028.49	(1,871.65)		
8	Tax Expense							
	Current tax (note 14)	142.90	20.28	150.60	216.55	531.24		
	Deferred tax expenses / (credit)	586.00	(11.71)	21.46	593.34	53.50		
	Adjustment of tax relating to earlier period	(11.88)	-	(2.21)	(75.02)	22.26		
	Net Profit / (Loss) for the period / year before Minority Interest (7-8)	12,872.58	(1,185.53)	(864.29)	10,293.62	(2,478.65)		
	Other Comprehensive Income ('OCI')							
	(i) Items that will not be reclassified to Profit or Loss							
	Remeasurements of the defined benefit plans	0.22	-	(1.45)	0.22	(1.45)		
	Income tax effect on above	-	-	-]	-	-		
11	Total Comprehensive Income for the period/year (net of tax) (9+10)	12,872.84	(1,185.53)	(865.74)	10,293.84	(2,480.10)		
12	Profit / (Loss) for the period/year attributable to:							
	Owners of the Company	12,874.84	(1,168.11)	(831.68)	10,336.53	(2,452.73)		
	Non-controlling Interest	(2.24)	(17.42)	(32.61)	(42.91)	(25.92)		
13	Other Comprehensive Income for the period/year attributable to:					, , ,		
	Owners of the Company	0.22	-	(1.44)	0.22	(1.44)		
	Non-controlling Interest	-	- 1	(0.01)	-	(0.01)		
14	Total Comprehensive Income for the period/year attributable to:							
	Owners of the Company	12,875.06	(1,168.11)	(833.12)	10,336.75	(2,454.17)		
	Non-controlling Interest	(2.24)	(17.42)	(32.62)	(42.91)	(25.93)		
15	Paid up Equity share Capital (face value of INR 10 each)	3,522.25	3,522.25	3,522.25	3,522.25	3,522.25		
16	Other Equity excluding revaluation reserve (Note 12)	J	J	J]	(9,008.19)		
17	Basic and Diluted Earning / (Loss) Per Share (EPS)	36.55	(3.32)	(2.37)	29.35	(6.97)		
	(face value of INR 10 each) (not annualised for the quarters)	l	1					
	See accompanying notes to the consolidated financial results		ļ		1	ļ		






18	Details of Secured Non-Convertible Debenture as follows:				
			s due dates		ue dates
	Oorticulars	1st October, 2019 to 31st March, 2020		1st April, 2020 to 31st October, 2020	
Sr. No.	Particulars				
		Principal	Interest	Principal	Interest
1	INE764L07058	18-11-2019	18-11-2019		
2	INE764L07074	\$ 27-02-2020	30-01-2020 \$ 2 7 -02-2020	-	-
3 ′	INE764L07082	# 13-03-2020 # 20-03-2020	27-02-2020 # 13-03-2020 # 20-03-2020	13-04-2020	13-04-2020
4	INE764L07108	* 27-02-2020	* 27-02-2020] _	
5	INE764L07116		-	_	20-09-2020
6	INE764L07124	_	-	-	20-09-2020
7	INE764L07132	^ 13-03-2020 ^ 30-03-2020	^ 13-03-2020 ^ 30-03-2020	-	-
8	INE764L07140	& 30-03-2020	& 30-03-2020	28-04-2020	28-04-2020
9	INE764L07157	-	-		-
10	INE764L07165	-	-	-	-
11	INE764L07173	@ 27-02-2020 @ 31-03-2020	@ 27-02-2020 @ 31-03-2020	-	-
12	INE764L07181	## 13-03-2020 ## 20-03-2020	## 13-03-2020 ## 20-03-2020	-	-
13	INE626J07012	01-02-2020	01-02-2020	01-08-2020	01-08-2020
14	IN E626J07095	01-02-2020	01-02-2020	-	-
	INE626J07103		01-02-2020		-
	INE626J07111	-	01-02-2020	-	
}	INE626J07129	-	01-02-2020	-	-
}	INE626J07137	-	01-02-2020	-	01-08-2020
	INE626J07145	1 - 1	01-02-2020	-	-
1	INE626J07152	-	01-02-2020	-	01-08-2020
21	INE626J07160	<u> </u>	01-02-2020	-	01-08-2020

[•] ISIN: INE764L07108 have been fully repaid on 27/02/2020

ISIN: INE764L07181 has been partially repaid on 13/03/2020 and 20/03/2020.





^{\$} ISIN: INE764L07074 have been fully repaid on 27/02/2020 along with interest upto redemption date

[#] ISIN: INE764L07082 has been partially repaid on 13/03/2020 and 20/03/2020 along with interest upto redemption date

[^] ISIN: INE764L07132 has been partially repaid on 13/03/2020 and balance fully redeemed on 30/03/2020.

[&]amp; ISIN: INE764L07140 has been partially repaid on 30/03/2020.

[@] ISIN: INE764L07173 has been partially repaid on 27/02/2020 and 31/03/2020.



STATEMENT OF UNAUDITED CONSOLIDATED ASSETS AND LIABILITES

(INP in Million	 1:	A 4:11:	:	TIAI TO	,

Particulars	As at March 31, 2020	As at March 31,
	(Audited)	(Audite
ASSETS		
Non-current Assets	67.41	1
(a) Property, Plant and Equipments		l
(b) Investment Property	8.38	2.0
(c) Goodwill on consolidation	265.30	2,0
(d) Other Intangible Assets (note 17)	39,966.85	90,0
(e) Intangible Asset Under Development	955 28	9
(f) Financial Assets		
(i) Investments	7,243.30	
(ii) Loan	4.45	
(i) Receivable under Service Concession Arrangement	27,138.40	21,6
(ii) Others	89.26	1
(g) Deferred tax Assets (Net)	21.82	
	737.28	1,2
(h) Other Non Current Assets		
Total Non-current Assets (A)	76,497.73	1,16,4
Current Assets		
(a) Financial Assets		
(i) Investments	-	9
(ii) Trade receivables	. 305.39	3
(iii) Cash and cash equivalents	719.91	7
(iv) Bank balances other than (iii) above	93.02	
(v) Loans	880.22	1
(vi) Receivable under Service Concession Arrangement	2,814.47	4,1
• • • • • • • • • • • • • • • • • • • •	2,264.91	2,0
(vii) Others		
(b) Current Tax Assets (net)	111.28	
(c) Other current assets	5,976.52	4,9
Total Current Assets (B)	13,165.72	13,3
Assets classified as held for sale (Note 4) (C)	3,328.74	
Total Assets (A+B+C)	92,992.19	1,29,7
EQUITY AND LIABILITIES Equity (a) Equity share capital	3,522.25	3,5;
b) Other Equity (note 13)	1,137.72	(9,00
Equity attributable to equity holders	4,659.97	(5,4
Non controlling interest	,,,,,,,,,,,,,,,,,,,,,,,,,,,,,,,,,,,,,,,	(=,:
Total Equity (A)	4,659.97	(5,5
Liabilities	4,055.57	(2,2
labilities		
to a control of the billion		
Non-current Liabilities		
a) Financial Liabilities		
a) Financial Liabilities (i) Borrowings	52,872.06	
a) Financial Liabilities (i) Borrowings (ii) Other financial liabilities	11,227.03	17,1
a) Financial Liabilities (i) Borrowings		17,1
a) Financial Liabilities (i) Borrowings (ii) Other financial liabilities	11,227.03	17,10 2,1
a) Financial Liabilities (i) Borrowings (ii) Other financial liabilities b) Provisions c) Deferred tax Liabilities (Net)	11,227.03 1,374.50	17,10 2,10 7
a) Financial Liabilities (i) Borrowings (ii) Other financial liabilities b) Provisions c) Deferred tax Liabilities (Net)	11,227.03 1,374.50 767.94	17,10 2,10 7. 8
a) Financial Liabilities (i) Borrowings (ii) Other financial liabilities b) Provisions c) Deferred tax Liabilities (Net) d) Other non-current liabilities Total Non-current Liabilities (B)	11,227.03 1,374.50 767.94 290.25	17,10 2,10 7. 8
a) Financial Liabilities (i) Borrowings (ii) Other financial liabilities b) Provisions C) Deferred tax Liabilities (Net) d) Other non-current liabilities Total Non-current Liabilities (B)	11,227.03 1,374.50 767.94 290.25	17,10 2,10 7. 8
a) Financial Liabilities (i) Borrowings (ii) Other financial liabilities b) Provisions c) Deferred tax Liabilities (Net) d) Other non-currentliabilities Total Non-current Liabilities (B) Current Liabilities a) Financial Liabilities	11,227.03 1,374.50 767.94 290.25 66,531.78	17,10 2,10 7, 8 1,09,0
a) Financial Liabilities (i) Borrowings (ii) Other financial liabilities b) Provisions c) Deferred tax Liabilities (Net) d) Other non-current liabilities Total Non-current Liabilities (B) Current Liabilities a) Financial Liabilities (i) Borrowings	11,227.03 1,374.50 767.94 290.25	17,10 2,10 7, 8 1,09,0
a) Financial Liabilities (i) Borrowings (ii) Other financial liabilities b) Provisions c) Deferred tax Liabilities (Net) d) Other non-current liabilities Total Non-current Liabilities (B) Current Liabilities a) Financial Liabilities (i) Borrowings (ii) Trade Payables	11,227.03 1,374.50 767.94 290.25 66,531.78	17,1 2,1 7 8 1,09,0
a) Financial Liabilities (i) Borrowings (ii) Other financial liabilities b) Provisions c) Deferred tax Liabilities (Net) d) Other non-current liabilities Total Non-current Liabilities (B) Current Liabilities a) Financial Liabilities (i) Borrowings	11,227.03 1,374.50 767.94 290.25 66,531.78	17,10 2,10 7, 8 1,09,0
a) Financial Liabilities (i) Borrowings (ii) Other financial liabilities b) Provisions c) Deferred tax Liabilities (Net) d) Other non-current liabilities Total Non-current Liabilities (B) Current Liabilities a) Financial Liabilities (i) Borrowings (ii) Trade Payables	11,227 03 1,374.50 767 94 290.25 66,531.78 4,411.83	17,10 2,10 7, 8 1,09,0 6,44
a) Financial Liabilities (i) Borrowings (ii) Other financial liabilities b) Provisions c) Deferred tax Liabilities (Net) d) Other non-current liabilities Total Non-current Liabilities a) Financial Liabilities (i) Borrowings (ii) Trade Payables Total outstanding dues to micro and small enterprises Total outstanding dues of creditors other than micro and small enterprises	11,227 03 1,374 50 767 94 290.25 66,531.78 4,411.83	17,10 2,10 7, 8 1,09,00 6,40
a) Financial Liabilities (i) Borrowings (ii) Other financial liabilities b) Provisions C) Deferred tax Liabilities (Net) d) Other non-currentliabilities Total Non-current Liabilities (B) Current Liabilities a) Financial Liabilities (i) Borrowings (ii) Trade Payables Total outstanding dues to micro and small enterprises Total outstanding dues of creditors other than micro and small enterprises (iii) Other financial liabilities	11,227 03 1,374.50 767 94 290.25 66,531.78 4,411.83	17,10 2,10 7, 8 1,09,00 6,40 7,11 6,45
a) Financial Liabilities (i) Borrowings (ii) Other financial liabilities b) Provisions c) Deferred tax Liabilities (Net) d) Other non-currentliabilities Total Non-current Liabilities (B) current Liabilities a) Financial Liabilities (i) Borrowings (ii) Trade Payables Total outstanding dues to micro and small enterprises Total outstanding dues of creditors other than micro and small enterprises (iii) Other financial liabilities b) Other current liabilities	11,227 03 1,374.50 767 94 290.25 66,531.78 4,411.83	17,10 2,11 7, 8 1,09,00 6,40 7,11 6,41 3,72
a) Financial Liabilities (i) Borrowings (ii) Other financial liabilities b) Provisions c) Deferred tax Liabilities (Net) d) Other non-current liabilities Total Non-current Liabilities (B) Current Liabilities (i) Borrowings (ii) Trade Payables Total outstanding dues to micro and small enterprises Total outstanding dues of creditors other than micro and small enterprises (iii) Other financial liabilities (b) Other current liabilities (c) Provisions	11,227 03 1,374.50 767 94 290.25 66,531.78 4,411.83 - 6,058.71 5,379.27 3,414.32 25.66	17,11 2,11 7. 8 1,09,0 6,4 7,1! 6,44 3,7; 2,2(
a) Financial Liabilities (i) Borrowings (ii) Other financial liabilities b) Provisions c) Deferred tax Liabilities (Net) d) Other non-current liabilities Total Non-current Liabilities (B) Current Liabilities (i) Borrowings (ii) Trade Payables Total Outstanding dues to micro and small enterprises Total outstanding dues of creditors other than micro and small enterprises (iii) Other financial liabilities b) Other current liabilities c) Provisions d) Current lax Liabilities (net)	11,227 03 1,374.50 767 94 290.25 66,531.78 4,411.83 - 6,058.71 5,379.27 3,414.32 25.66 82.62	17,1 2,1 7 8 1,09,0 6,4 7,1: 6,4! 3,7. 2,2:
a) Financial Liabilities (i) Borrowings (ii) Other financial liabilities b) Provisions c) Deferred tax Liabilities (Net) d) Other non-current liabilities Total Non-current Liabilities (B) Current Liabilities (i) Borrowings (ii) Trade Payables Total outstanding dues to micro and small enterprises Total outstanding dues of creditors other than micro and small enterprises (iii) Other financial liabilities (b) Other current liabilities (c) Provisions	11,227 03 1,374.50 767 94 290.25 66,531.78 4,411.83 - 6,058.71 5,379.27 3,414.32 25.66	17,11 2,11 7 8 1,09,0 6,44 7,11 6,45 3,77 2,27
a) Financial Liabilities (i) Borrowings (ii) Other financial liabilities b) Provisions c) Deferred tax Liabilities (Net) d) Other non-currentliabilities Total Non-current Liabilities (B) Current Liabilities a) Financial Liabilities (i) Borrowings (ii) Trade Payables Total outstanding dues to micro and small enterprises Total outstanding dues of creditors other than micro and small enterprises (iii) Other financial liabilities b) Other current liabilities c) Provisions d) Current tax Liabilities (net)	11,227 03 1,374 50 767 94 290.25 66,531.78 4,411.83 - 6,058.71 5,379.27 3,414.32 25.66 82.62 19,372.41	17,10 2,10 7: 8 1,09,00 6,44 7,19 6,45 3,77 2,20
a) Financial Liabilities (i) Borrowings (ii) Other financial liabilities b) Provisions c) Deferred tax Liabilities (Net) d) Other non-current liabilities Total Non-current Liabilities (B) Current Liabilities (i) Borrowings (ii) Trade Payables Total Outstanding dues to micro and small enterprises Total outstanding dues of creditors other than micro and small enterprises (iii) Other financial liabilities b) Other current liabilities c) Provisions d) Current lax Liabilities (net)	11,227 03 1,374.50 767 94 290.25 66,531.78 4,411.83 - 6,058.71 5,379.27 3,414.32 25.66 82.62	17,10 2,10 7: 8 1,09,00 6,44 7,19 6,45 3,77 2,20
a) Financial Liabilities (i) Borrowings (ii) Other financial liabilities b) Provisions c) Deferred tax Liabilities (Net) d) Other non-currentliabilities Total Non-current Liabilities (B) Current Liabilities a) Financial Liabilities (i) Borrowings (ii) Trade Payables Total outstanding dues to micro and small enterprises Total outstanding dues of creditors other than micro and small enterprises (iii) Other financial liabilities b) Other current liabilities c) Provisions d) Current tax Liabilities (net)	11,227 03 1,374 50 767 94 290.25 66,531.78 4,411.83 - 6,058.71 5,379.27 3,414.32 25.66 82.62 19,372.41	17,10 2,10 7: 8 1,09,00 6,44 7,1! 6,45 3,77 2,20
a) Financial Liabilities (i) Borrowings (ii) Other financial liabilities b) Provisions c) Deferred tax Liabilities (Net) d) Other non-current liabilities Total Non-current Liabilities (B) Current Liabilities (i) Borrowings (ii) Trade Payables Total outstanding dues to micro and small enterprises Total outstanding dues of creditors other than micro and small enterprises (iii) Other financial liabilities b) Other current liabilities c) Provisions d) Current tax Liabilities (net) Total Current Liabilities (C) Total Current Liabilities (C)	11,227 03 1,374.50 767 94 290.25 66,531.78 4,411.83 	88,1! 17,10 2,16 75 87 1,09,0c 6,44 7,15 6,45 3,72 2,2c 24 26,23
a) Financial Liabilities (i) Borrowings (ii) Other financial liabilities b) Provisions c) Deferred tax Liabilities (Net) d) Other non-currentliabilities Total Non-current Liabilities (B) Current Liabilities a) Financial Liabilities (i) Borrowings (ii) Trade Payables Total outstanding dues to micro and small enterprises Total outstanding dues of creditors other than micro and small enterprises (iii) Other financial liabilities b) Other current liabilities c) Provisions d) Current tax Liabilities (net)	11,227 03 1,374 50 767 94 290.25 66,531.78 4,411.83 - 6,058.71 5,379.27 3,414.32 25.66 82.62 19,372.41	17,10 2,16 7! 8: 1,09,04 6,44 7,15 6,45 3,72 2,20
a) Financial Liabilities (i) Borrowings (ii) Other financial liabilities b) Provisions c) Deferred tax Liabilities (Net) d) Other non-current liabilities Total Non-current Liabilities (B) Current Liabilities (i) Borrowings (ii) Trade Payables Total outstanding dues to micro and small enterprises Total outstanding dues of creditors other than micro and small enterprises (iii) Other financial liabilities b) Other current liabilities c) Provisions d) Current tax Liabilities (net) Total Current Liabilities (C) Total Current Liabilities (C)	11,227 03 1,374.50 767 94 290.25 66,531.78 4,411.83 	17,11 2,11 7 8 1,09,0 6,4 7,1! 6,44 3,7; 2,20 24 26,2:



Sadbhav Infrastructure Project Ltd.

Regd Office: "Sadbhav House", Opp. Law Garden Police Chowki, Ellisbridge, Ahmedabad-380006.

T: +91 79 26463384 F: +91 79 26400210 E: investor@sadbhavinfra.co.in Web: www.sadbhavinfra.co.in CIN: L45202GJ2007PLC049808




Notes :

- 1 The aforesaid audited consolidated financial results of Sadbhav Infrastructure Project Limited ('the Company' or 'holding company') and its subsidiaries (holding company together referred to as 'Group') for the quarter and year ended March 31, 2020 have been reviewed and recommended by the audit committee and approved by the Board of Directors at their respective meetings on July 06, 2020. The results are prepared in accordance with the Indian Accounting Standards (IND AS) as prescribed under section 133 of the Companies Act, 2013. The statutory auditors have carried out audit of the same.
- 2 In case of Ahmedabad Ring road Infrastructure Limited (ARRIL), one of the subsidiary, Ahmedabad Urban Development Authority (AUDA), has vide resolution passed by its board of directors in the meeting held on October 09, 2017, exempted Light Motor Vehicles (four wheelers) from payment of toll, w.e.f October 10, 2017. In this connection AUDA, relying on legal opinion, in its board meeting has passed resolution to assess claims and make payments as per actual traffic. Company has raised the claims as per the directions of the Board of AUDA. Pending Final decision on claim assessment by AUDA, the said subsidiary has recognised revenue of toll collection of INR 17.35 Million, INR 17.55 Million and INR 16.65 Million for the quarter ended March 31, 2020, December 31, 2019 and March 31, 2019 respectively and INR 68.63 Million and INR 66.17 Million for the year ended March 31, 2020 and March 31, 2019 respectively based on the actual average daily traffic of Light Motor Vehicles (four wheelers) during period April 2017 to September 2017.
- 3 The revenue from operations includes revenue from construction contracts of INR 1,638.17 million, INR 1,867.22 million, INR 8,409.18 million for quarter ended March 31, 2020, December 31, 2019 and March 31, 2019 respectively and INR 10,708.44 million and INR 23,921.10 million for the year ended March 31, 2020 and March 31, 2019 respectively related to intangible assets under development and development of Hybrid Annuity assests as per concession arrangements which are recognised in accordance with the requirements of Appendix-D of Ind AS 115 "Revenue from contracts with customers."
- 4 a. Pursuant to the definitive share purchase agreement ('the agreement') dated July 1, 2019 with IndInfravit Trust, the entire equity shareholding in seven of its subsidiary companies i.e. Bijapur Hungund Tollway Private Limited, Aurangabad Jalna Tollway Limited, Hyderabad Yadgiri Tollway Private Limited, Dhule Palesner Tollway Limited, Nagpur Seoni Expressway Limited, Shreenathji Udaipur Tollway Private Limited, Bhilwara Rajsamand Tollway Private Limited and Mysore Bellary Highway Private Limited (MBHPL), a subsidiary of Parent company i.e. Sadbhav Engineering Limited (SEL) have been transferred to Indinfravit Trust with effect from 14th February, 2020. This has resulted into profit of INR 15,028.46 million which have been disclosed as exceptional item.

Further, the condition precedents mentioned in the agreement such as regulatory approvals, lender's consent, other customary approvals with respect to one entity i.e. Ahmedabad Ring Road Infrastructure Limited (ARRIL), is in process as at reporting date and accordingly, investments in this subsidiary company has been classified as assets held for sale in accordance with Ind AS 105 – "Non-Current Assets Held for Sale and Discontinuing Operations".

- b. During the previous year, Nagpur Seoni Expressway Limited (NSEL), a subsidiary company, had received a favourable arbitration award dated October 05, 2018 and has received in full, claim amounting to INR 687.52 million from National Highway Authority of India, which is recognised as income and is disclosed under exceptional item in these results.
- c. During the previous year, pursuant to Settlement agreement dated October 20, 2018 between the company and minority shareholders of Bijapur Hungund Tollway Private Limited (BHTPL), the company had paid an amount of INR 152.95 million which was expensed off and disclosed under exceptional item in these results.
- 5 Maharashtra Border Check Post Network Limited ('MBCPNL') one of the subsidiary, has accepted and accounted certain project related cost variation towards increased cost of construction due to delay in execution of the Modernization and Computerisation of 22 Border Check Post Project including 2 additional check post ('BCP Project'). Such cost variations incurred due to various reasons not attributable to MBCPNL, in terms of service concession agreement, up to March 31, 2020 is INR 2,228.84 Million (March 31, 2019 INR 2,228.84 Million). The costs has been accounted as intangible asset / intangible assets under development. Further, such cost variation is required to be approved by Government of Maharashtra (GoM) although the Independent Engineer of the Project, Technical Evaluation Committee duly appointed by Project Steering Committee of Maharashtra State Road Development Corporation Limited ('the Project Authority') which is monitoring the project progress and the lender's independent engineer have in-principle accepted and recommended MBCPNL's cost variation claim. Based on the recommendations at the project steering committee, GoM (Grantor) will conclude in regard to cost variation claim of the MBCPNL although MBCPNL is confident that the additional costs accounted in the books will be fully accepted by the GoM.
- 6 Operating expenses include provision for Periodic Major Maintenance of INR 57.08 million, INR 239.36 million, and INR 202.49 million for the quarter ended March 31, 2020, December 31, 2019 and March 31, 2019 respectively and INR 753.59 million and INR 974.18 million for the year ended March 31, 2020 and March 31, 2019 respectively.
- 7 Finance cost includes interest of INR 182.56 million, INR 259.14 million and INR 158.86 million for the quarter ended March 31, 2020, December 31, 2019 and March 31, 2019 respectively, INR 919.95 million and INR 602.65 million for the year ended March 31, 2020 and March 31, 2019 respectively, paid to Sadbhav Engineering Limited (Parent company or SEL) on Short term loans given by SEL.
- 8 The COVID-19 pandemic is rapidly spreading across the world as well as in India and has caused shutdown accross the country. The Group has resumed operations in a phased manner in line with the directives of the Government of India. The Group's management has made initial assessment of likely adverse impact on business, and believes that the impact may not be significant over the terms of its contracts. The group has filed/ is in the process of filing of claims for appropriate relief as per the terms of concession agreement with NHAI/Local Authority and has also availed the relief provided by its lenders by way of moratorium on certain principal / interest payment. In developing the assumptions relating to the possible future uncertainties in the global economic conditions because of this pandemic, the group, as at date of approval of these financial statements has used corroborative information. As on current date, the group has concluded that the impact of Covid-19 is not material based on the evaluations. Oue to the nature of the pandemic, the group will continue to monitor developments to identify significant uncertainties in future periods, if any. The management does not see any long term risks in the Group's ability to continue as a going concern and meeting its liabilities as and when they fall due.



Sadbhav Infrastructure Project Ltd.

Regd Office: "Sadbhav House", Opp. Law Garden Police Chowki, Ellisbridge, Ahmedabad-380006.

T:+91 79 26463384 F:+91 79 26400210 E:investor@sadbhavinfra.co.in Web: www.sadbhavinfra.co.in CIN: L45202GJ2007PLC049808



9 Key numbers of standalone financial results of the Company for the quarter and year end are as under:

Sr.		Qua	rter months en	ded	Year e	nded
1	Particulars	March 31, 2020 (Audited) (Refer Note 18)	Dec 31, 2019 (Unaudited)	March 31, 2019 (Audited) (Refer Note 18)	March 31, 2020 (Audited)	March 31, 2019 (Audited)
1	Revenue from operations	174.60	545.01	722.42	1,817.67	2,950.27
2	Net Profit / (loss) before tax	4,640.64	(228.81)	207.16	4,388.09	935.55
3	Net Profit / (loss) after tax	3,943.72	(214.65)	75.12	3,766.18	565.44
4	Total other comprehensive income for the period / year	3,944.08	(214.65)	75.49	3,766.54	565 81

The standalone financial results are available at the Company's website www.sadbbayinfra.co.in. and on the web site of the stock exchanges www.bseindia.com.and www.nseindia.com.

- 10 The listed non-convertible debentures of the Company aggregating INR 3,962.00 million outstanding as on March 31, 2020 are secured by way of corporate guarantee of Sadbhav Engineering Limited (SEL), the holding Company, first ranking charge created on shares of certain subsidiaries held by the company and of SEL. The asset cover thereof exceeds hundred percent of the principal amount of the said debentures.
- 11 The Group has a single reportable segment (operating segment) i.e Build Operate and Transfer (BOT)/Annuity Projects and its related activities in accordance with Indian Accounting Standard - 108 "Segment Reporting".
- 12 The group has certain operational subsidiaries having accumulated losses, which has resulted into erosion net-worth of those subsidiaries. Such operational subsidiaries are expected to achieve adequate profitability as per the future traffic projections by way of increase in traffic and reduction in finance costs through repayment/refinancing of loan during their respective project tenure. There have also been favourable arbitration claims received by these subsidiaries in the past and have further lodged claim amounting to INR 11,905.30 Million during the year, the tenability of which, as per concession agreement, is backed up by a legal opinion. As mentioned in the note 4 above, during the year, the parent company has completed sale of seven SPV's at a value higher than their carrying cost and also is in the process of closing sale of one more on similar terms. Although the group has negative working capital at the year end, considering the above reasons, internal plan of revival and the continuing unconditional financial support offered to the Group from the holding company i.e. Sadbhav Engineering Limited (SEL) including proposed plan for its merger with SEL, the group will be able to meet/will continue to meet their financial obligations in the ordinary course of the business.
- 13 The Group has adopted Ind AS 116 'Leases' which is effective for annual periods beginning on or after April 1, 2019 using modified retrospective approach. Ind AS 116 sets out the principles for the recognition, measurement, presentation and disclosure of leases and requires lessees to account for all leases under a single on balance sheet model similar to the accounting for finance leases under Ind AS 17. The adoption of the standard, however did not have any material impact with regards to recognition of Right of Use (ROU), loss for the period/year end and earnings per share for the respective year
- 14 The Group has re-assessed tax benefit under the Taxation Laws (Amendment) Ordinance, 2019 (the ordinance) dated September 20, 2019 and opted option available under the ordinance except in case of 3 subsidiary companies where rates as per old regime are continue. The consequatial tax impact of the same has been given in the results for the quarter and year ended March 31, 2020.
- 15 The concession agreements with National Highway Authority of India (NHAI) are terminated in case of Sadbhay Tumkur Highway Private Limited (STHPL) during the quarter and Sadbhav Vizag Port Road Private Limited (SVPRPL) and Sadbhav Bhimasar Bhuj Highway Private Limited (SBBHPL) during the year due to non availability of required 80% right of way (ROW) by NHAI within the stipulated time period due to which, the said subsidiaries will be inoperative.
- 16 The Group has carrying value of intangible assets of INR 26,271.85 million in its 2 subsidiaries engaged in construction, operation and maintenance of infrastructure projects under concession agreement with National Highways Authorities of India. The net worth of these subsidiary companies has fully eroded as per their latest financial statement. Considering the gestation period required for break even for such infrastructure investments, expected higher cash flows based on future business projections, claims of INR 11,905.30 million lodged in terms of conditions of concession agreements which is backed by legal opinion on tenability of the claim, debt refinancing, internal plan of revival to meet its dues and obligations and the strategic nature of these investments, basis which the management believes that the networth of these entities would become positive in due course. Considering the same, no provision/adjustment to the carrying value of intangible assets as at March 31, 2020 is considered necessary at this stage
- 17 The Board of Directors at their meeting dated October 19, 2019 have approved a scheme of merger and arrangement with Sadbhav Engineering Limited (SEL the holding company) under Section 230 to 232 of Companies Act 2013, subject to the regulatory approvals required whereby, the company will merge into the holding company. The holding company's management is in the process of carrying out necessary procedures in this regards.
- 18 The figures of the quarter ended March 31, 2020 and March 31, 2019 are balancing figures between the audited figures in respect of the full financial year upto March 31, 2020 and March 31, 2019 and the unaudited published year to date figure up to third quarter ended December 31, 2019 and December 31, 2018 respectively, being the date of the end of the third quarter of the financial year which were subjected to limited review
- 19 Statement of audited Cash flow for the year ended March 31, 2020 and March 31, 2019 is given in Annexure 1
- 20 Figures for the previous periods have been regrouped / rearranged, wherever necessary, to make them comparable with those of the current period.

Strucure $*b_{s_{i}}$

For and on behalf of the Board of Directors of Sadbhav Infrastructure Project Limited

Vasistha C. Patel

Managing Director (DIN:00048324)

Place: Ahmedabad Date: July 06, 2020

Annexure 1 : Statement of Consolidated Cash Flow for the year e	MARCH NATUR	March 31, 2020	March 31, 2019
Particulars		INR In Million	INR In Million
A) Cash flows from operating activities			
Profit / (Loss) before tax		11,028.49	(1,871.65
Adjustments to reconcile profit before tax to net cash flows:			
Depreciation and amortisation expense		2,927.25	2,963.10
Finance cost		12,758.60	11,747.52
Profit on sale of units of mutual funds (net)		(76.10)	(84.47
Exceptional item (note 4)		(15,028.46)	-
Provision of Periodic maintenance expenses		753.58	971.88
Interest income from deposit with bank		(13.12)	(12.10
Balances written off		155.63	-
Liabilities no longer required written back		(1,045.58)	(123.60
Operating Profit before working capital changes		11,460.29	13,590.6
Movement in working capital:			
(Increase) in trade receivables (including receivable under service co	ncession)	(7,917.86)	(14,272.12
Decrease / (Increase) in other financial assets		271.60	(106.21
(Increase) in other assets		(464.67)	(1,412.21
(Decrease) / Increase in trade payables		(641.79)	3,847.46
Increase in other financial liabilities		1,353.84	1,031.54
(Decrease) in other liabilities		(1,017.37)	(109.97
Increase / (Decrease) in provisions		559.63	(141.73
Cash generated from operating activities		3,603.65	2,427.4
Direct taxes paid (net of refund received)		56.32	(502.76
Net cash flows generated from operating activities	(A)	3,659.97	1,924.69
B) Cash flows from investing activities			
Purchase of PPE and other intangible assets (including Intangible ass	et under development)	(50.24)	(1,045.36
Proceeds from disposal of property plant and equipment	,	(30.2.1)	0.70
Proceeds from sale of investments in susidiary companies		2.809.62	
Payment for acquisition of non-controlling interest in subsidiary		2,005.02	(227.60
Investments in bank deposits (having original maturity of more than	three months)	(344.02)	(95.35
Redemption of bank deposits (having original maturity of more than	·	251.00	21.08
Redemption / (purchase) from sale of units of mutual fund (net) (incl	· ·	132.64	(471.01
Interest received		7.19	(192.62
Net cash flows generated from / (used in) investing activities	(B)	2,806.19	(2,010.17
C) Cash flows from financing activities			
Share issue expenses		(2.15)	(3.66)
Repayment toward compound financial instruments - non-controling	,	(2.13)	(30.00)
Proceed from compound financial instruments		7,911.29	(30.00)
Proceeds from non-current borrowings		7,911.29	18.727.74
Repayment of non-current borrowings		(7,106.27)	,
Proceeds from current borrowings			(8,483.04)
Repayment of current borrowings		7,388.86	5,305.48
Dividend paid on equity shares (including dividend distribution tax)		(9,978.44)	(4,555.67)
		(105.67)	(211.53)
Interest and other borrowing cost paid Net cash flows (used in) / generated from financing activities	(C)	(12,290.31) (6,627.19)	(10,497.03) 252.31
_		· · · · · · · · · · · · · · · · · · ·	
Net increase in cash and cash equivalents	(A+B+C)	(160.99)	166.83
·			
Cash and cash equivalents at beginning of the year		725.21	558.38

_		_		
N	o	te	25	;:

1 Components of cash and cash equivalents	March 31, 2020 INR In Million	March 31, 2019 INR In Million
Cash on hand	10.85	69.78
Balances with banks:		
- In current accounts	441.92	519.73
- In current accounts earmarked for unpaid share application refund money	0.03	
- In fixed deposits for less than three months	302.21	135.70
- Bank overdraft	(190.79)	
Cash and cash equivalents	564.22	725.21





Sadbhav Infrastructure Project Ltd.

Regd Office: "Sadbhav House", Opp. Law Garden Police Chowki, Ellisbridge, Ahmedabad-380006.

T: +91 79 26463384 F: +91 79 26400210 E: investor@sadbhavinfra.co.in Web: www.sadbhavinfra.co.in CIN: L45202GJ2007PLC049808